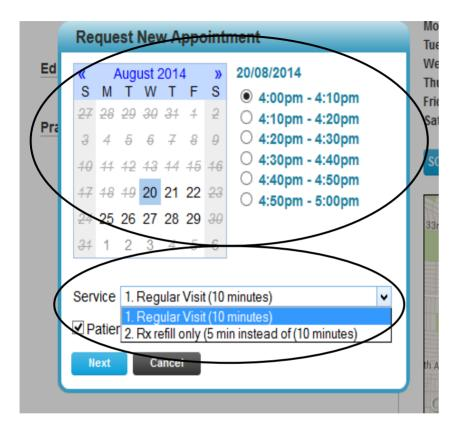
# How to Book, Check and Cancel Appointments in DocMeIn Online Booking

meina		SUGGESTIONS SUPPO
R		
PATIENT LOGIN	Personal Information Education & Training Specialty: Family Medicine Practice Information Accepting new patients: Yes	Business Hours         Sunday:       closed         Monday:       9:30AM - 5:00PM         Tuesday:       9:30AM - 5:00PM         Wednesday:       9:30AM - 5:00PM         Thursday:       9:30AM - 5:00PM         Friday:       9:30AM - 5:00PM         Saturday:       closed



- 1. Select the service or appointment type (e.g. regular visit or prescription refill only).
- 2. Choose the date, then the time

name, Dr. Lucy Ting	Mand
Request New Appointment	Mond
What is your email address?	Thurs
Pre Do voe nave a DocMein password? O Yes No	Satur SCH
Your name:       Phone:       Password:	B3rd /
Sign up	
Are you making this appointment for yourself?	
Yes No Back Cancel	th Ave



- Enter your email address use an email that you check regularly as appointment reminders, confirmations and cancellations are sent to this email address
- 2. a) If you do not have a password:

-Enter your name as it is on your Care Card. After the Care Card name you can enter your preferred name in brackets. e.g. John Wei Chan (Johnny)

-Enter your phone number. This should be your **home phone number**. If you do not have a home phone number then it should the one we have on file on our medical records (the best one to contact you). e.g. 6045551234

-Enter a password you can remember easily. You will use this for future online bookings.

-Click 'Sign-up'

b) If you have a password already(eg you have previously set up an account):

-Enter the password and click 'Log In'



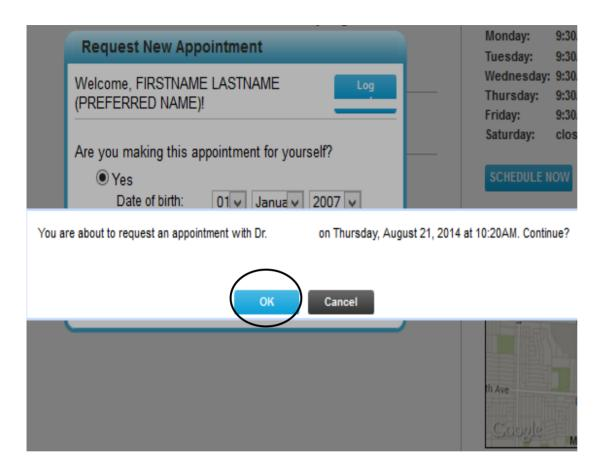
If the appointment is for you, click yes:

-Please put a brief reason for your visit (e.g. sore throat, medication refill)

Request New Appointment		
Welcome, FIRSTNAME LASTNAME [PREFERRED NAME]		
Are you making this appointment for yourself? Ves No Patient's full name: Date of birth: Reason for visit: Insurance: But Cancel Next		

If the appointment is not for you but for a dependent (e.g. child or elderly), -click no -Put their name as it is on their Care Card -Put a reason for the visit -click Next

Note: the date of birth and insurance can be left blank

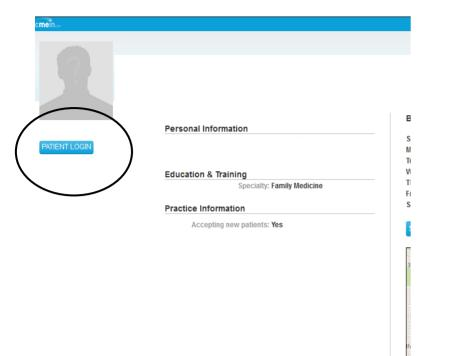


Click OK to book the the appointment. Your appointment has been scheduled.

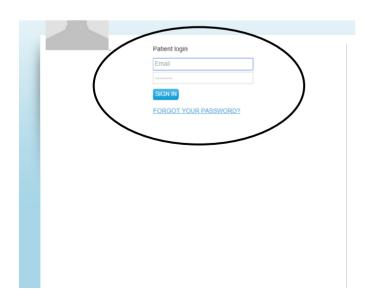
## CHECKING APPOINTMENTS

and

CANCELLING APPOINTMENTS (if more than 24 hours notice)



Click 'Patient Login' on the left side



Log in using your email and password set up in DocMeIn



#### Welcome, TEST PATIENT Logout I Change Password

Scheduling My Appointments My Contact Info

#### Personal Information

**Education & Training** 

Practice Information

Accepting new patients: Yes

Specialty: Family Medicine

#### **Business Hours**

Sunday:closedMonday:9:30AM - 1:00PMTuesday:9:30AM - 1:00PMWednesday:closedThursday:9:30AM - 1:00PMFriday:closedSaturday:closed

SCHEDULE NOW

### Click 'My Appointments' (on the left)



In the 'My Appointments' you will see your current and past appointments.

If there is **more than 24 hours** before your appointment, you can cancel your appointment online by clicking 'CANCEL'